Data from the national EIP audit

Zoë Page



Benchmarking Network

Raising standards through sharing excellence



Background

Access and Waiting Time standards for First Episode Psychosis

"The new access and waiting time standard requires that, by 1 April 2016, more than 50% of people experiencing a first episode of psychosis will be treated with a NICE approved care package within two weeks of referral.

The standard is 'two-pronged' and both conditions must be met for the standard to be deemed to have been achieved, i.e.

- A maximum wait of two weeks from referral to treatment
- Treatment delivered in accordance with NICE guidelines for psychosis and schizophrenia

Most initial episodes of psychosis occur between early adolescence and age 25 but the standard applies to people of all ages in line with NICE guidance."

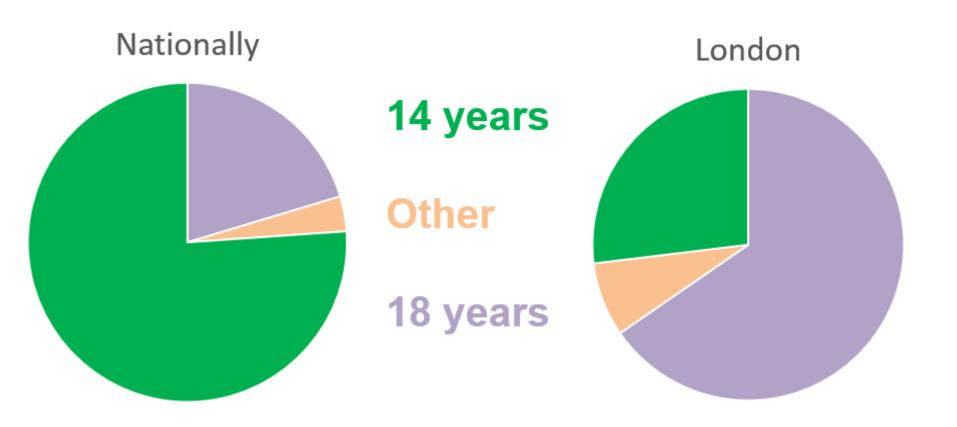
EIP Services

age 14 - 35





EIP Team Start Age

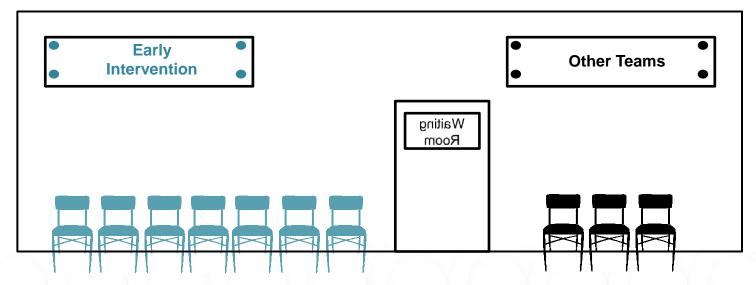






Cluster 10 patients by location

- 70% of Cluster 10 patients were under EIP teams
- 30% of Cluster 10 patients were under other community teams







Referral Pathways Early Intervention **Team** 14 days

Referral Pathways

Referrals from primary care

London is half the national average (9% vs 18%)

Referrals from inpatient care

London is 40% above the national average (21% vs 15%)

Referrals from other community teams (inc. SPOA)

London is similar to the national average (37% vs 38%)





Caseload per care coordinator

Target: 15 patients per WTE care coordinator



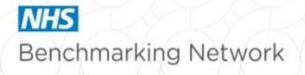




National average: 20 patients per WTE care coordinator



			For teams who reported provision:	
National picture	120 Early Intervention Teams	20 patients per WTE care coordinator	115 patients per WTE trained in CBTp	67 patients per WTE trained in Family Therapy
North of England	38 Early Intervention Teams	21 patients per WTE care coordinator	135 patients per WTE trained in CBTp	64 patients per WTE trained in Family Therapy
			5 teams (13%) report no provision	8 teams (21%) report no provision
Central	31 Early Intervention Teams	18 patients per WTE care coordinator	75 patients per WTE trained in CBTp	31 patients per WTE trained in Family Therapy
			5 teams (16%) report no provision	8 teams (26%) report no provision
South of England	22 Early Intervention Teams	18 patients per WTE care coordinator	163 patients per WTE trained in CBTp	94 patients per WTE trained in Family Therapy
			5 teams (23%) report no provision	11 teams (50%) report no provision
London	29 Early Intervention Teams	23 patients per WTE care coordinator	97 patients per WTE trained in CBTp	103 patients per WTE trained in Family Therapy
			5 teams (17%) report no provision	9 teams (31%) report no provision
			r · · · · · · · · · · · · · · · · · · ·	B17117 B1 171 191





What next?

- Health Education England directory of suppliers
- Funding to provide training to existing staff

But:

- Still a shortage of care coordinators against target level
- Organisations need to consider pathway into services to reduce delays from point of clock start



