
Create Your Own Peg Pterosaur!



Introduction

Pterosaurs were flying reptiles which ruled the skies during the time of the dinosaurs. They lived 252 million - 65 million years ago during the Triassic, Jurassic and Cretaceous. Follow these instructions and create your very own peg pterosaur to hang around your home!



You will need:

Paper or card

Scissors

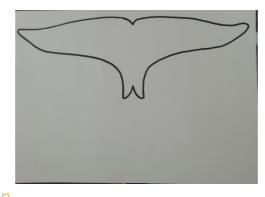
A peg

2 pipe cleaners


Glue

Pens / pencils to decorate Googly eyes (optional)





Trace this shape onto your piece of paper or card. Use our template to help




Cut out the shape, This forms the wings and body of your pterosaur



Take one of the pipe cleaners and thread it through the spring of the




Make sure the peg is half way along the pipecleaner. Twist the pipe cleaner to secure it to the peg




Slip the cardboard body between the pipecleaner




Turn over your pterosaur and twist the end of the pipe cleaner. These are the




On the underside of the pterosaur, glue along the top of the wings.



Press the second pipe cleaner along this gluey line



Add your googly eyes or draw them on with a felt tip pen



Now you can decorate your pterosaur!

